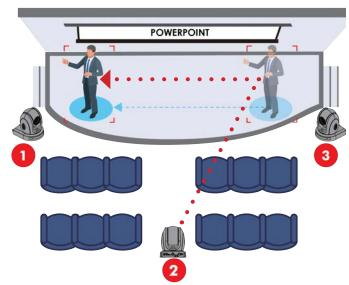
datavideo



Auto Tracking is a powerful tool in video production, but one of the challenges is easily accessing the camera tracking parameters for auto tracking. Datavideo has two ways to control tracking parameters by using a switcher or camera controller.

This brochure provides details about auto tracking controls using **Showcast 100** 4K Switcher and **RMC-300A** Camera Controller. Both have a touch screen which allows the users to turn on/off Auto Tracking, select subject, zoom framing, and speed of the auto tracking sensitivity. The Datavideo Auto Tracking cameras have built-in Al making it a standalone solution.



Auto Tracking Mid Body



4K PTZ 20x Tracking Camera

Auto Tracking Close Up



Auto Tracking Full Body



4K PTZ 20x Tracking Camera

SHOWCAST 100




The Showcast 100 is an unique 4K, 4-input switcher with tactile buttons, joystick camera control and 14" touchscreen with multi-view, program and advanced menu options.



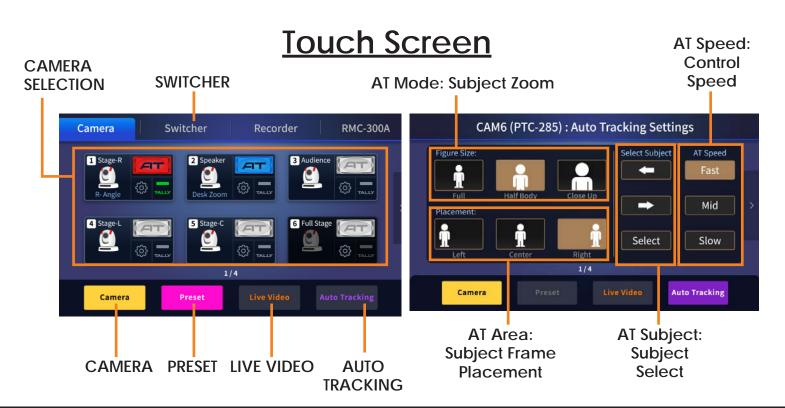
Easily activate AI tracking on the cameras right from the touchscreen panel. Select the subject to track, frame, and zoom position with a touch of your fingertips.

Touch Screen



RMC-300A



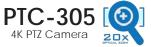


Auto Tracking Camera Options

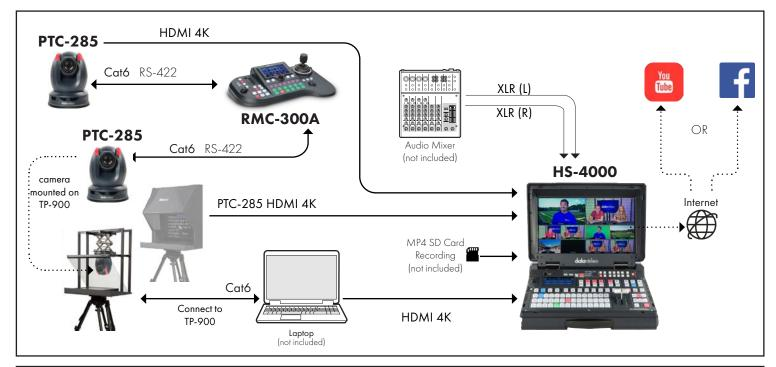
Manage & Control 4K Tracking Cameras

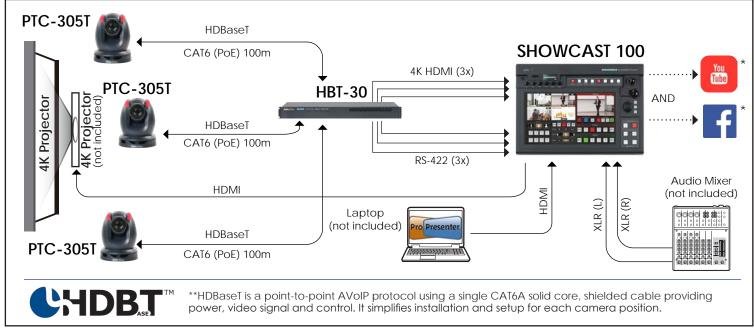
Datavideo offers two camera models. The PTC-285 12X optical zoom and the PTC-305 20X optical zoom. Both models are available in black or white color and with NDI HX3 or HDBaseT I/O options.











*Streaming & Recording MAX Resolution 1080p/60